"GROENLANDIA" JACKET

NEW ZEALAND and *DECOR* yarns

ATERIALS
ADRIAFIL YARNS

MATERIAL REQUIRED
A total of 600 g **New Zealand** yarn subdivided in 300 g. plum no. 37 and 300 g. violet no. 48; several threads of **Decor** yarn violet no. 41. Crochet hook no. 3.50. Tapestry needle.

SIZES: 42 (44-46)

PATTERN STITCHES
Chain stitch
Treble crochet

Locked pattern: work in treble crochet following the chart; use 1 ball for each colour, braiding the threads of the colours not worked on back of work and winding them to work the trebble crochets with a different colours.
Bobbin

GAUGE
10x10 cm with crochet hook no. 3.50 in locked treble crochet = 18 sts. and 6.5 rows.

WORKING INSTRUCTIONS
Back: with the plum yarn cast on a 84 (88-92) st. chain and as from fourth chain on hook, work in treble crochet working 1 st. in each base chain and following the chart for the locked pattern. To shape the sides, decr. on sides 1 st. every 4 rows 5 times. When work measure 39 (41-43) cm. to shape the armholes, stand off work , at each row, over 3 side sts., then over 2 sts., then over 1 st. 2 times. When work measures 18 (19-20) cm. from beg. of armholes, to shape the shoulder slant stand off work , every row, oever the 8 sides stitches 2 times (over 9 sts., the over 8 sts. - over 9 sts. 2 times). When should slant is complete, break off and bind the yarn.

Right front: with the plum yarn, cast on 43 (45-47) st. chain and, as from fourth chain on crochet hook, work in treble crochet working 1 st. in each base chain and following the chart for the locked pattern. On left of work, shape the side and work the armhole in same way as back. When work measures 43 (46-49) cm. to shape the collar incr. on right of work 1 st. every 2 rows 8 times. At the same time, when work measures 18 (19-20) cm. from beg. of armhole. slant the shoulder in same way as back. When work measures 26 (27-28) cm. from beg. of collar break off and bind the yarn.
Left front: work to match the right front.
Right sleeve: with the plum yarn cast on a 44 (46-48) st. chain, and as from the fourth chain on the crochet hook, work in treble crochet working 1 st. in each chain following the chart for the locked pattern. Ohen work measures 28 (29-30) c, on sides incr. 1 st. every 2 rows 3 times. When work measures 39 (41-43) cm. to shape the armholes stand off work over 3 sts., over 2 sts. after 2 row, over 2 sts. every row 5 (6-7) times, over 3 sts. after 2 row. When work measures 18 (20-21,5) cm. from beg. of armholes break off and bind the yarn.
Left sleeve: work like right sleeve following the same chart but on opposte side.

MAKE UP AND FINISH
With the Decor yarn embroider the zig-zag lines shown on the relevant charts remembering that a stitch covers 1 row of background word. Sew up shoulders. Join the sides of the collar and sew the edge to the back neckline. Join and sew on the sleeves. Sew up the sides.

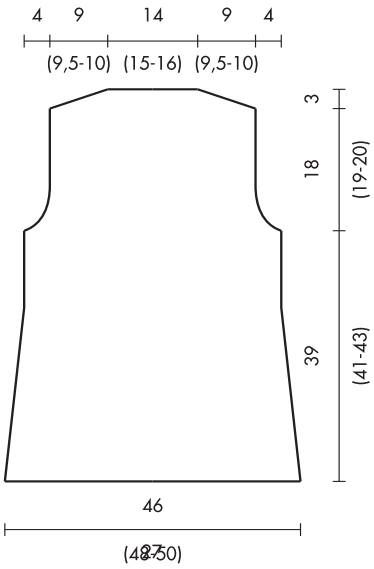

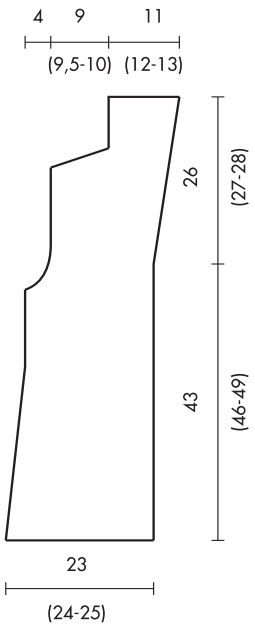

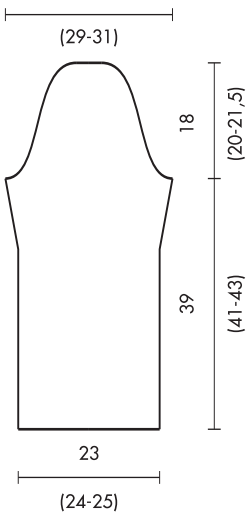

"GROENLANDIA" JACKET

NEW ZEALAND and *DECOR* yarns

Filati dal 1911 ADRIAFIL®

Inlaid work

Lavorazione a incastro del davanti destro

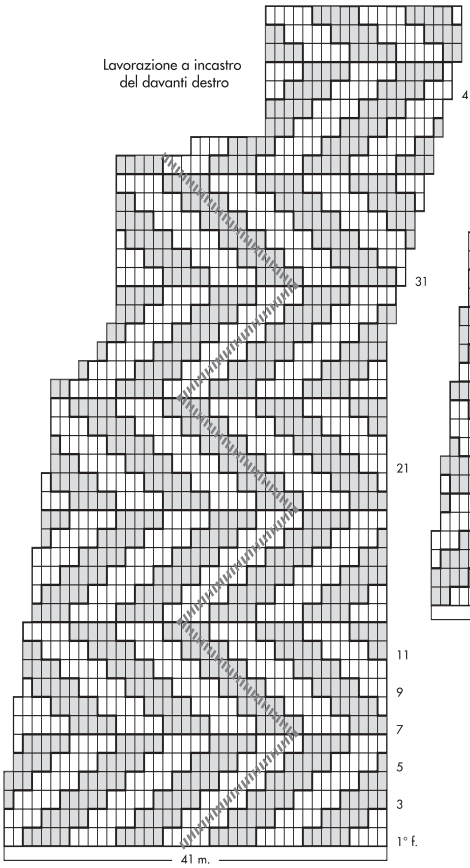

Lavorazione a incastro del dietro

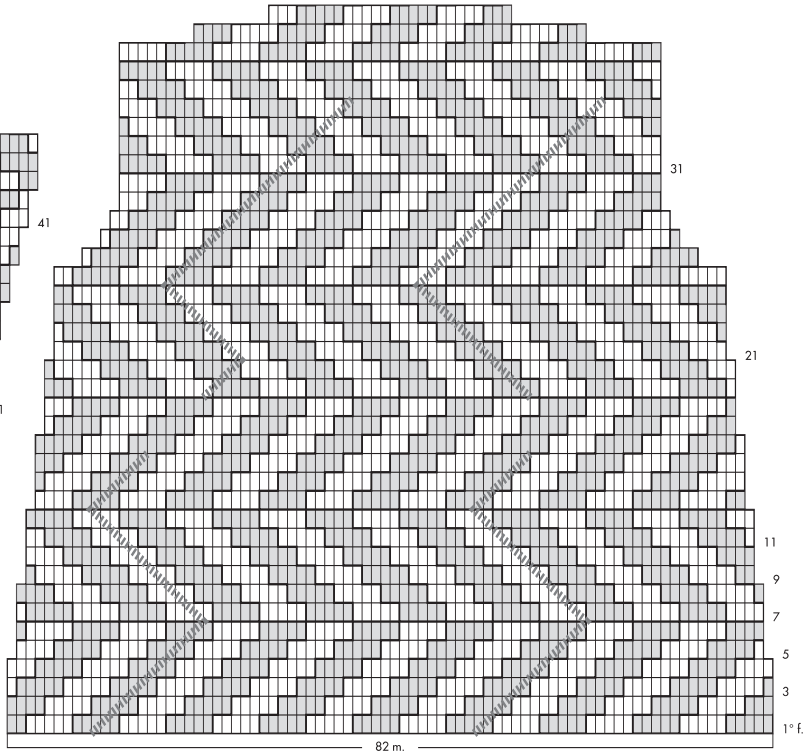

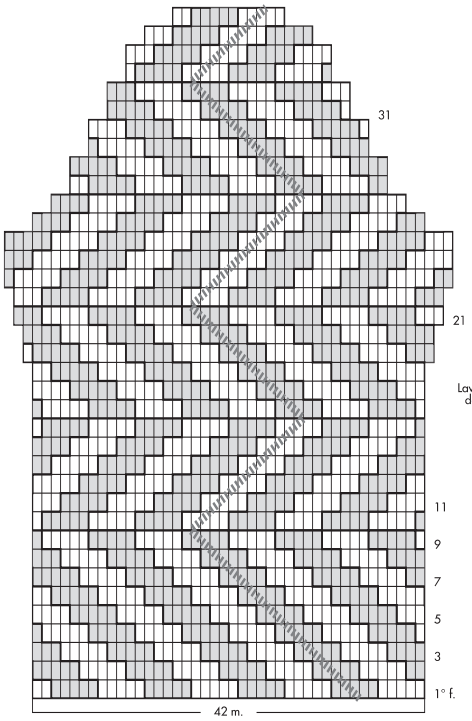

Lavorazione a incastro della manica destra

= 1 m. alta con il colore prugna

= 1 m. alta con il colore viola

= ricamo a sopraggitto con il filato Decor